

canfield connector

8510 Foxwood Court Youngstown, Ohio 44514 (330) 758-8299 Fax: (330) 758-8912 www.canfieldconnector.com

SERIES P5600 (MPC) MICRO PROTECTIVE CONNECTORS

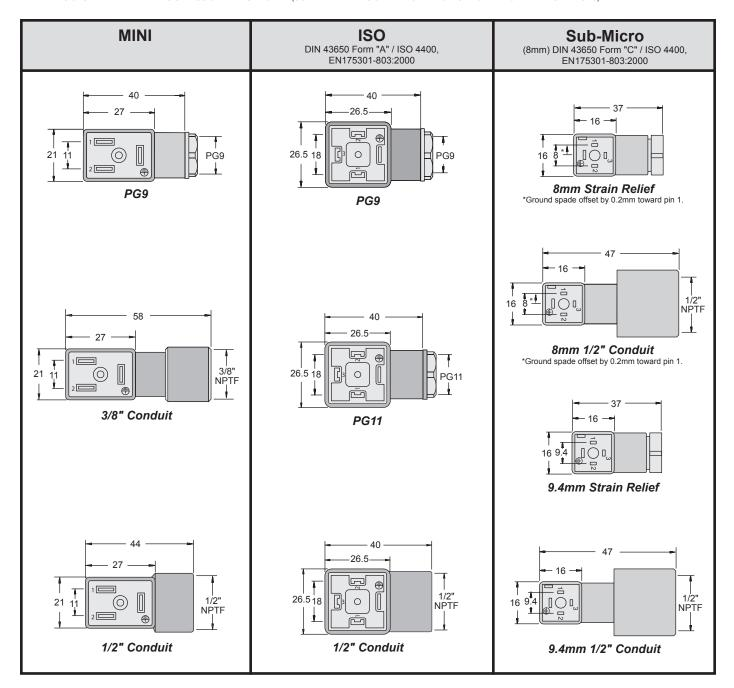


General Description -

The Micro Protective Connectors are available in standard MINI, DIN 43650 Form "A" / ISO 4400, EN175301-803:2000 and Sub-Micro 8mm and 9.4mm. The Canfield Connector MPCs provide electrical controllers surge suppression against voltage spikes caused by the solenoids used on hydraulic and pneumatic solenoid valves.

Dimensional Data -

ALL DIMENSIONS ARE IN MILLIMETERS UNLESS OTHERWISE NOTED (COMPLETE DIMENSIONAL INFORMATION IS PROVIDED ON INDIVIDUAL PAGES)



Technical Data

Voltage max.: 240 VAC / 120 VDC

Current max.: ISO - 10 Amps

MINI - 10 Amps Sub-Micro - 6 Amps

• Wire gauge max.: ISO - 14 AWG

MINI - 14 AWG Sub-Micro - 20 AWG

NOTE: When using MAC Valves with 9.4mm Sub-Micro. consult our factory.

· Recommended cable diameter:

PG7 - .157 to .236 inches O.D. PG9 - .236 to .315 inches O.D. PG11 - .315 to .394 inches O.D.

1/2" Conduit - .410 inch max. for MINI & ISO 1/2" Conduit - .250 inch max. for Sub-Micro

• Gaskets temperature max.: Nitrile: -25° to +90°C Silicone: -40° to +125°C

NEMA 4 and IP 65 dust Environmental protection: tight and water resistant

Advantages of Suppression •

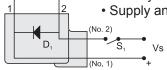
- Ideal for use with reed switch proximity sensor.
- Reduce contact burnoff, increasing switch life.
- High frequency interference pulses reduced, lowering electronic noise.
- Protect programmable controllers and other types of electronic devices from inductive spikes.
- Addition of extra modules or hardware is not required.
- Most suppression systems are available with standard connectors.

MPC Types

Type 1*

Diode in parallel with coil. When switch (S₁) is opened, the energy stored in the coil is trapped and dissipated by the diode (D₁).

- · Increases drop out time
- · Works only with DC voltage
- Polarity dependent
- Supply and switch are protected

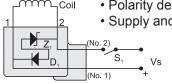


Coil

Type 2

Diode & Zener in parallel with coil. When switch (S₁) is opened, the energy stored in the coil is trapped and dissipated by the diode (D₁) and zener diode (Z₁) and the coil resistance.

- Exact limitation of inductive spikes
- Works only with DC voltage
- Polarity dependent
- · Supply and switch are protected



Type 3

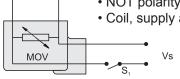
Transorb in parallel with coil. When switch (S₁) is opened or closed, the energy stored in the coil is limited by transorb.

· Good drop out time · Works with AC or DC voltage Coil NOT polarity dependent Coil, supply and switch are protected

Type 5*

MOV (metal oxide varistor) in parallel with coil. When switch (S₁) is opened or closed, the energy stored in the coil is limited by the MOV.

- · Good drop out time
- Works with AC or DC voltage
- NOT polarity dependent
- Coil, supply and switch are protected

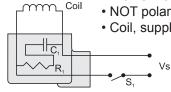


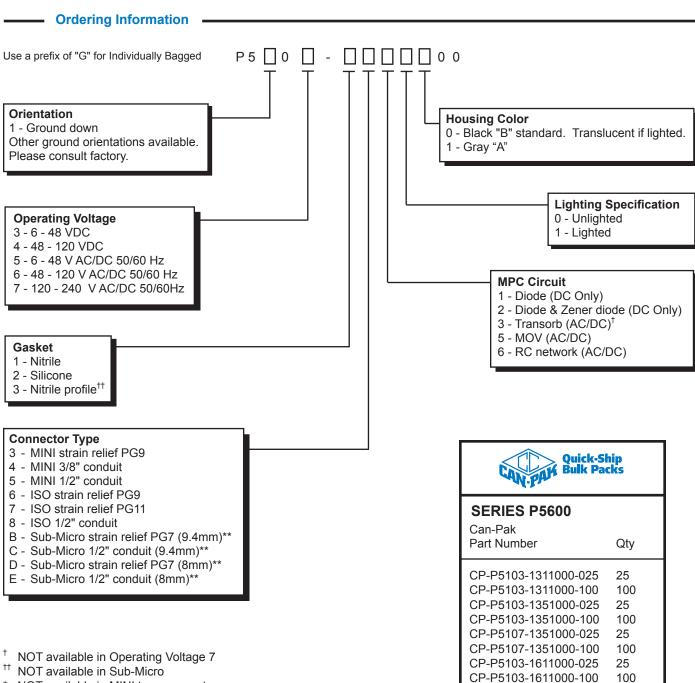
Coil

Type 6

RC Network in parallel with coil. When switch (S₁) is opened or closed, the energy stored in the coil is absorbed by the capacitor (C₁) and dissipated by the resistor (R₁).

- · Good drop out time
- · Works with AC or DC voltage
- NOT polarity dependent
- · Coil, supply and switch are protected





- * NOT available in MINI type connectors
- ** MPC Circuits 1 & 5 only

Consult factory for custom configurations.

Each connector kit contains screw, washer and gasket assembly.

NOTE: When using MAC Valves with 9.4mm Sub-Micro, consult our factory.

Ordering Example:

P5103-1310000

Ground down, 6 - 48 VDC, nitrile gasket, MINI strain relief PG9, Diode, unlighted, black house

CP-P5103-1651000-025

CP-P5103-1651000-100

CP-P5107-1651000-025

CP-P5107-1651000-100

25

25

100

100